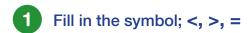


Comparing Fractions







6 Fill in the symbol; <, >, =



2 Fill in the symbol; <, >, =





<u>-</u>2

PREVIEW

e it.

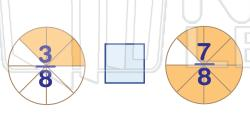
Please <u>Sign In</u> or <u>Sign Up</u> to download the printable version of this worksheet







5 Fill in the symbol; <, >, =



10 Choose the correct fraction. Circle it.



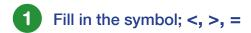






Comparing Fractions - Answer Key







6 Fill in the symbol; <, >, =



4

1/2

2 Fill in the symbol; <, >, =





1

3



1 2

e it.

PREVIEW

Please <u>Sign In</u> or <u>Sign Up</u> to download the printable version of this worksheet





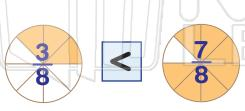








5 Fill in the symbol; <, >, =



10 Choose the correct fraction. Circle it.



