

## **Percents**



Name Class Date

1

True or false?

$$\frac{2}{3} = 45\%$$

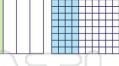
- A true
- B false

2

True or false?

$$\frac{2}{5}$$
 = 40%

- A true
- **B** false



3

True or false?

 $\frac{1}{4} = 25\%$ 

4

True or false?

$$\frac{1}{2} = 50\%$$



5



## **PREVIEW**

7

Please <u>Sign In</u> or <u>Sign Up</u> to download the printable version of this worksheet

A true
B false



A





9

True or false?  $\frac{1}{100} = 1\%$ 

A true

B false

5\ },

10

True or false?  $\frac{2}{9} = 25\%$ 

A true

B false

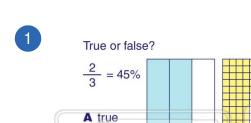


## **Percents**

(B)



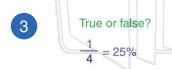
Name\_\_\_\_\_ Date\_\_\_\_



2

True or false?

A



B false



True or false?  $\frac{1}{2} = 50\%$ 







## **PREVIEW**

7

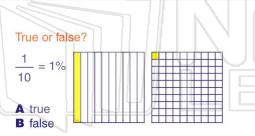
Please <u>Sign In</u> or <u>Sign Up</u> to download the printable version of this worksheet











10

True or false?	
<u>2</u> = 25%	
A true B false	

B